



FORWARD-LOOKING STATEMENTS

Certain of the statements made and information contained herein is "forward-looking information" within the meaning of the British Columbia Securities Act. These statements relate to future events or the Company's future performance. All statements, other than statements of historical fact, may be forward-looking statements. Generally, these forward-looking statements can be identified by the use of forward-looking terminology such as "anticipates", "plans", "budget", "scheduled", "continue", "estimates", "forecasts", "expect", "is expected", "project", "project", "propose", "potential", "targeting", "intends", "believes" or variations of such words and phrases or statements that certain actions, events or results "may", "could", "would", "might", or "will be taken", "occur" or "be achieved" or the negative connotation thereof. These statements involve known and unknown risks, uncertainties and other factors that may cause actual results or events to differ materially from those anticipated in such forward-looking statements. The Company believes that the expectations reflected in those forward-looking statements are reasonable, but no assurance can be given that these expectations will prove to be correct and such forward-looking statements included in this presentation should not be unduly relied upon by readers, as actual results may vary. Specifically, this presentation contains forward-looking statements, pertaining to the following: capital expenditure programs, development of resources, treatment under governmental and taxation regimes, expectations regarding the Company's ability to raise capital, expenditures to be made by the Company on its properties and work plans to be conducted. Concerning forward-looking statements listed above and contained in the presentation, the Company has made assumptions regarding, among other things: uncertainties relating to receiving mining, exploration and other permits in Japan such as the timing and granting of prospecting rights; the Company's ability to convert prospecting rights into digging rights within the timeframe prescribed by the Mining Act; the impact of increasing competition; unpredictable changes to the market prices for gold, copper, and other minerals; exploration and developments costs for its properties in Japan; the availability of additional financing and farm-in or joint-venture partners; anticipated results of exploration and development activities; and the Company's ability to obtain additional financing on satisfactory terms. The Company's actual results could differ materially from those anticipated in these forward-looking statements as a result of the risk factors set forth below and elsewhere in this presentation: volatility in the market price for minerals; uncertainties associated with estimating resources; geological, technical, drilling and processing problems; liabilities and risks, including environmental liabilities and risks, inherent in mineral operations; fluctuations in currencies and interest rates; incorrect assessments of the value of acquisitions; unanticipated results of exploration activities; competition for, amongst other things, capital, undeveloped lands and skilled personnel; lack of availability of additional financing and farm-in or joint venture partners; volatility in the market due to the Covid-19 pandemic; and unpredictable weather conditions. Although the Company has attempted to identify important factors that could cause results to differ materially from those contained in forward-looking statements, there may be other factors that cause results not to be as anticipated, estimated or intended. There can be no assurance that such statements will prove to be accurate, as actual results and future events could differ materially from those anticipated in such statements. Accordingly, readers should not place undue reliance on forward-looking statements. Readers are cautioned that the foregoing lists of factors are not exhaustive. The Company does not undertake to update or revise any forward-looking statements, whether as a result of new information, future events or otherwise, except in accordance with applicable securities laws.

The technical information in this presentation has been reviewed by Japan Gold's President, Fraser MacCorquodale, BAppSc, MAIG MSEG, who has sufficient experience relevant to the style of mineralization under consideration and qualifies as a Qualified Person as defined by National Instrument 43-101.

All photos property of Japan Gold Corp.





EXPLORING FOR HIGH GRADE GOLD DEPOSITS IN JAPAN

Japan Gold is a Canadian publicly traded company focused on the exploration for high-grade gold deposits in Japan. Japan Gold's technical capability and extensive portfolio of properties prospective for high-grade epithermal gold mineralization positions the Company for value creation.

WHY JAPAN?



- High Value Opportunity
- High Grade Gold
- Low Capital Cost
- Strong Infrastructure
- Safe Jurisdiction
- Low Environmental Impact
- Under Explored by Modern Methods



RICH HISTORY OF GOLD MINING



- 500 years of gold mining across the three main islands of Japan
- Pre-WWII: the five largest mines produced over 1M ounces of gold with the largest producing over 2.5M ounces: WWII closures
- Post WWII: Limited production

Mine	Gold Produced (oz)	Grade Au (g/t)	Region	Closure Date
Hishikari	9.4M	30+	Hokusatsu	Active
Kushikino	1.8M	6.7	Hokusatsu	1974
Yamagano	910,000	17.4	Hokusatsu	1953
Okuchi	714,000	13.6	Hokusatsu	1974
Fuke	106,000	8.61	Hokusatsu	1976
Taio	1.2M	6.3	Middle Kyushu	1972
Bajo	400,000	0.5	Middle Kyushu	1972
Hoshino	130,000	_	Middle Kyushu	1973 N/A
1103111110	100,000		Thadic Rydona	14// (
Sanru	225,000	7.4	Hokkaido	1974
Konomai	2.3M	6.4	Hokkaido	1973
Sado	2.5M	-	Honshu-Togi	1989
Takatama	930,000	10	Honshu-Togi	1974

- 1981: Discovery of +14Moz Hishikari Mine ore body
- 2012: Mining Act Changes
- 2016: Japan Gold secures extensive land position +2,500 sq km
- 2017-present, several drill programs completed to advance discovery



Photo credit: Sumitomo Metal Mining Co., Ltd

COMPELLING ECONOMICS FOR MINE DEVELOPMENT

Japanese epithermal projects provide silica/flux for domestic smelters, offering compelling economic model



Japanese base metal smelters import raw materials to Japan for refinement and smelting



Directly shipping silica-rich gold ore to a smelter reduces a gold mine's CapEx/OpEx required for a processing plant, mill or flotation



Strong demand - smelters require new supplies of silicarich gold ores as smelter flux (flux added to Cu, Ni, Zn)



Compelling model for low-cost gold mine



Low-sulphidation deposits are suited supply as flux to existing smelters owned Mitsui, Sumitomo Metal Mining, Sumitomo Corporation, Nippon Mining, Mitsubishi, Dowa, Toho Zinc



Example: Hishikari Mine

- Gold mineralization is concentrated in quartz and adularia veins
- Processing is hand or machine sorted, with ore sent directly to Toyo Smelter and Refinery, bypassing onsite processing
- Results in lowest quartile all in sustaining cost (AISC)



28 smelters in Japan



WHY JAPAN GOLD?


- First Mover
- World Class Team
- **Established Business**
- District Scale Portfolio
- Permitting Expertise
- In-House Drilling Capabilities





PROVEN MANAGEMENT AND BOARD OF DIRECTORS





CEO Chairman

John Proust

Founder, 35+ years Corp Exec & Director of resource juniors



President &
Discovery Lead
Fraser
MacCorquodale

35+ years Au/ Cu exploration, Newcrest



CFO

Vince Boon
CPA, CA 15+ years

CFO resource juniors



COO Director

Takashi Kuriyama

40 years as EVP Sumitomo Metals, GM Hishikari Mine



GM Administration

Yoshio Nojima

40+ years Executive at Sumitomo Corp in mining & investment



VP Corp Communications

Alexia Helgason

30 years IR & Corp Comm, TSXV



Lead Director

Murray Flanigan

CPA, CA, CFA, 25+ years CFO & management



Independent Director

Ian Burney

Former Ambassador to Japan, 30+ years in government



Independent Director

Tanneke Heersche

Former senior partner at Fasken Martineau DuMoulin LLP, 25+ years in resources



Independent Director

Dr. Keiko Hattori

Professor Emeritus University of Ottawa, Economic Geology



Independent Director

Michael Carrick

Chairman of RTG Mining Inc. Developed 7 gold mines



Technical Advisor

Paul Harbidge

Pres., CEO, Director Faraday Copper, GT Gold, Goldcorp



Technical Advisor

Cailey Barker

Former Portfolio Manager BlackRock, fund manager, senior analyst, geologist

TSXV|JG OTCQB|JGLDF

SHARE STRUCTURE

278,854,217

Shares Issued & Outstanding

14,210,000

Options (average weighted price C\$0.29)

13,961,682

Restricted Share Units

307,025,899

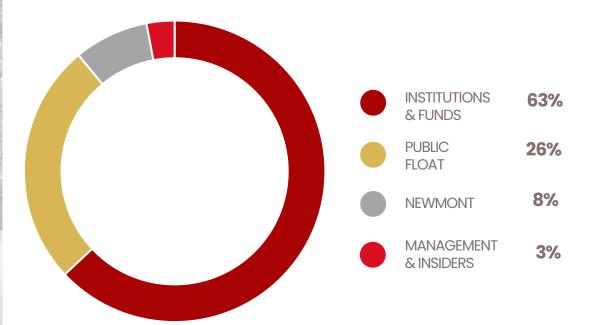
Fully Diluted Shares Outstanding

C\$31M

Fully Diluted Market Capitalization (@\$0.10)
February 26, 2025



OWNERSHIP



Royalty Sale
Non-Dilutive Funding

US\$5M Osisko Gold Royalties Barrick Alliance Non-Dilutive Funding

US\$15.2M

2020-2024

NON-DILUTIVE FUNDING



OSISKO GOLD ROYALTIES Royalty Sale Terms

US\$5M FOR 1.5% NET SMELTER RETURN ROYALTY
Selected property portfolio in Japan

FURTHER OPTIONALITY

Osisko option to purchase additional 0.5% royalty for US\$3M in 2026

PROCEEDS FUND EXPLORATION ON 100% JAPAN GOLD HELD PROPERTIES

Net proceeds will be primarily used for the exploration, development and general advancement of the Royalty Properties

BARRICK ALLIANCE Target Projects with Potential for Tier 1 or Tier 2 Discovery

FULLY FUNDED EXPLORATION

Barrick Alliance advancing 3 priority projects US\$15.2M funding to date (2020-2024)

EARNS 51% AT PFS

Barrick will earn a 51% interest upon the completion of a Pre-Feasibility Study

EARNS 75% AT BFS

Barrick will earn a 75% interest upon the completion of a Bankable Feasibility Study Japan Gold retains a 25% interest



EXPLORATION MODEL - JAPAN GOLD



Target High Grade Epithermal Deposits

- Target Size: +1Moz Au @ 7g/t
- High-grade, low-cost underground mines create significant cash flow with low environment impact



Approach

Deeper Exploration

- Searching for new mineralized structures within the shadow of the headframe
- Drill testing below existing high-level alteration and positive geochemistry



Redefined Portfolio

Focused Pipeline

- Resources concentrated on smaller high potential project pipeline
- High priority areas adjacent to known historic or existing gold mines: • Hishikari Mine

 - Konomai Mine
 - Taio Mine





JAPAN GOLD DISCOVERY APPROACH



Japan Gold – Project Generator

- Large land package within the key gold districts
- Portfolio of high-quality projects
- Accelerating projects to drill stage targets
- Seeking partners to advance drill prospects



Partner Funded Exploration

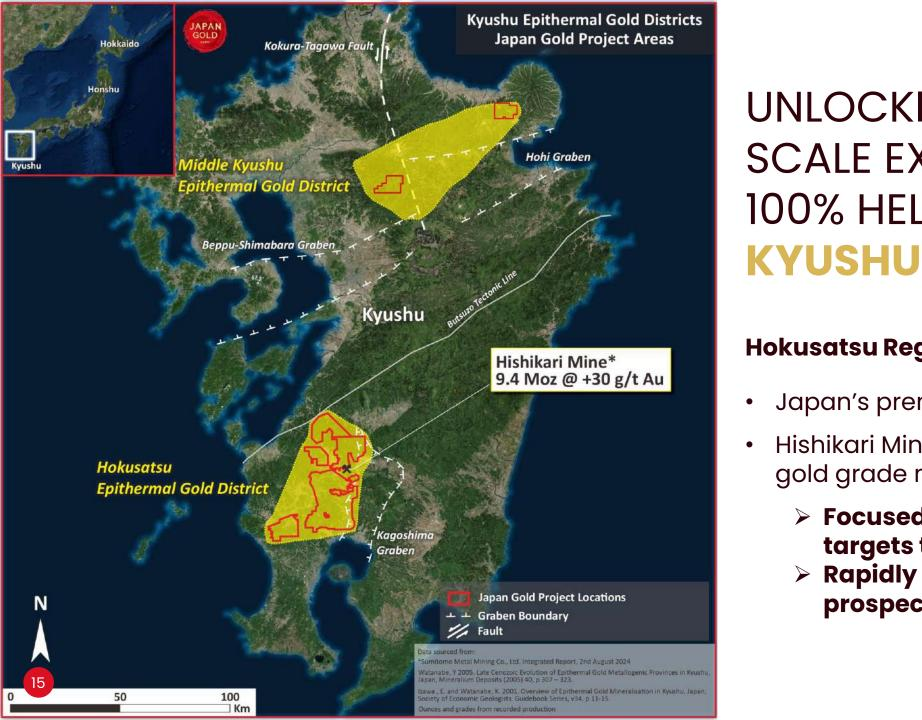
Barrick Alliance established in 2020

Potential for future partnerships and joint ventures to provide shareholder value and de-risk projects



TSXV | JG OTCQB | JGLDF

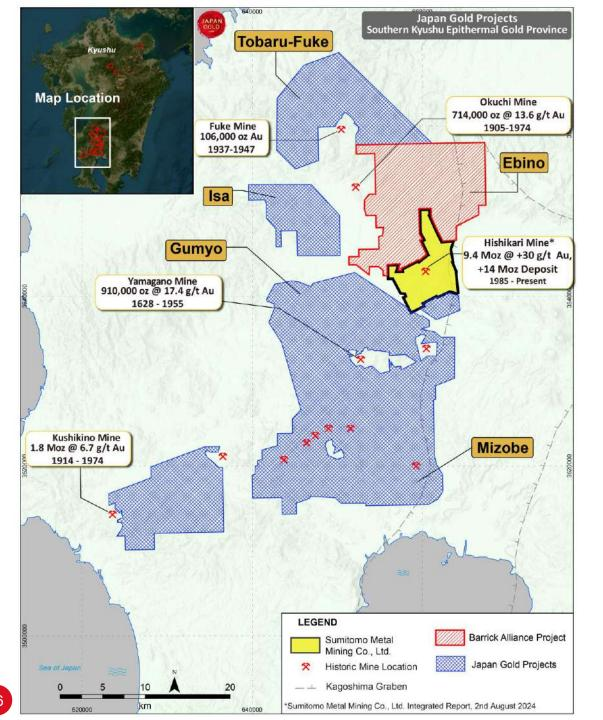




UNLOCKING DISTRICT SCALE EXPLORATION ON 100% HELD PROJECTS IN

Hokusatsu Region

- Japan's premier epithermal district
- Hishikari Mine one of the world's highest gold grade mines > +14Moz Au ore body
 - > Focused on advancing best drill targets to discovery
 - Rapidly advancing early-stage prospects to drill targets



EXPLORATION STRATEGY HOKUSATSU DISTRICT

Japan's premier epithermal gold province

★ Hishikari - + 14Moz Au - largely a blind deposit Yamagano - 0.9Moz Au Kushikino - 1.8Moz Au

New search space, targeting for hidden and buried epithermal vein systems

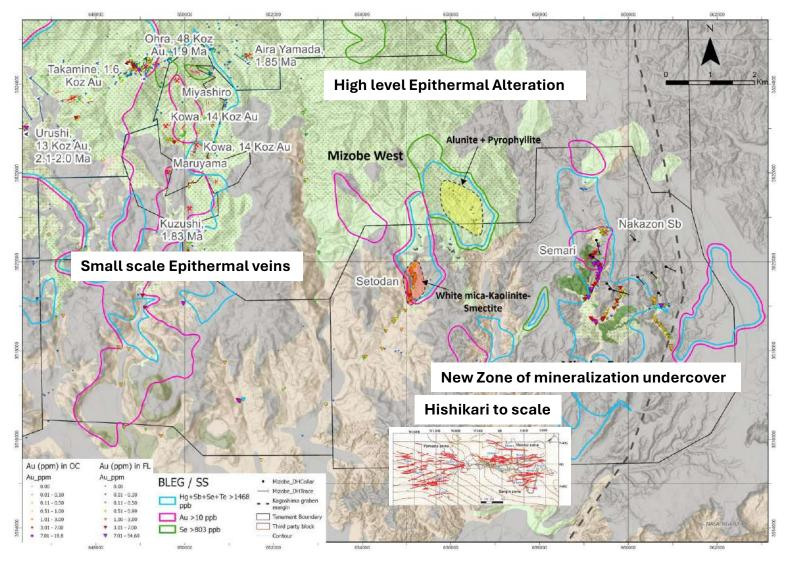
Targets include:

- Mizobe
- Ebino
- Tobaru-Fuke, Gumyo, Isa

GOLD CORP.

EMERGING UNDERCOVER TARGET





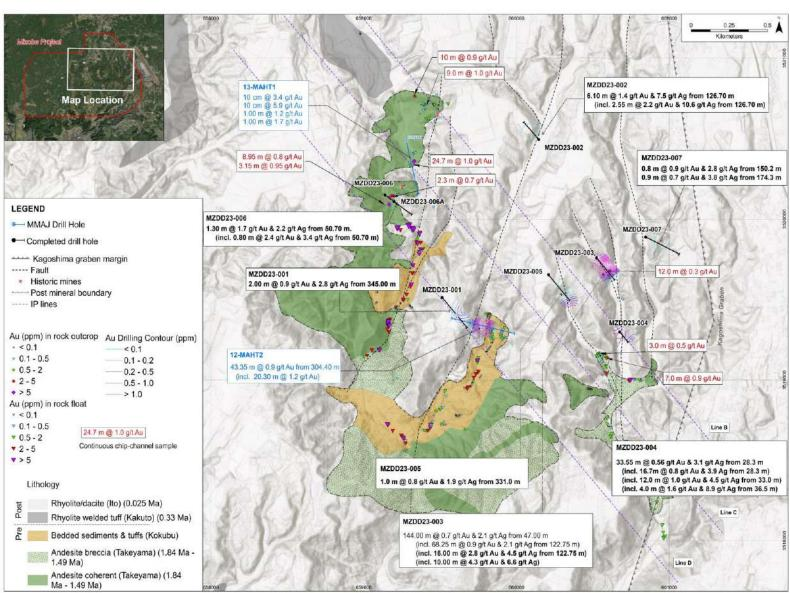
MIZOBE DISTRICT

- The Mizobe District contains several targets including:
 - Mizobe East
 - Mizobe West
 - OT
- Mizobe East is the priority target –
 initial drilling has confirmed the
 presence of broad zones of Au –
 As Sb mineralization sitting
 below post mineralization cover

MIZOBE - EMERGING UNDERCOVER TARGET

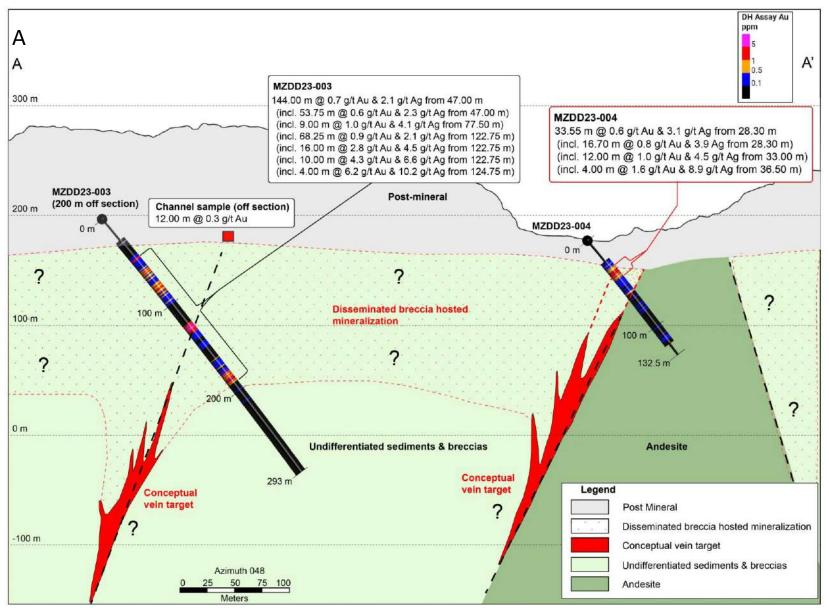


- Seven wide space drill holes intersected mineralization, best results
 - MZDD24 -003 144m @ 0.7g/t
 Au including 10m@ 4.3g/t Au
 - MZDD23 004 12m @ lg/t Au
- Highly anomalous As Sb associated with gold mineralization
- Drilling has intersected alteration and mineralization that has been interpreted to possibly represent the upper portions of a low sulphidation epithermal vein system

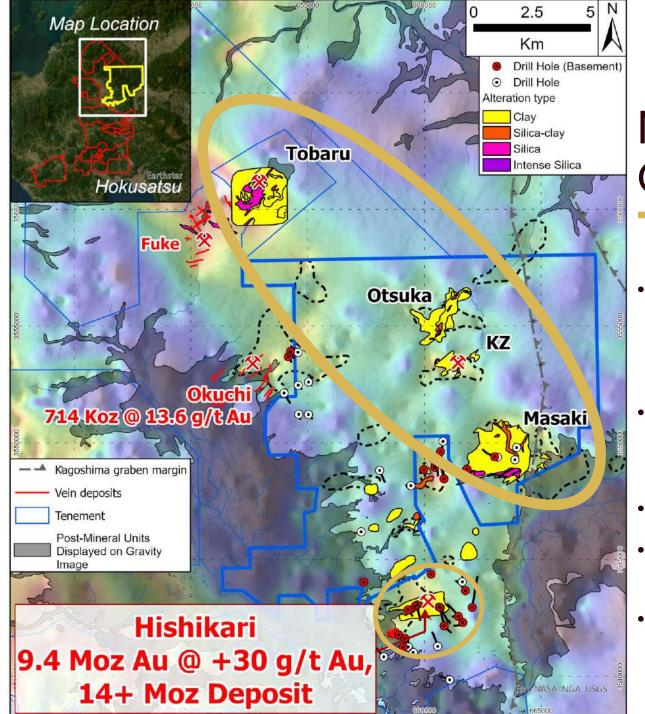


MIZOBE - PROOF OF CONCEPT





Next phase of drilling to test 100 – 200m below identified mineralization

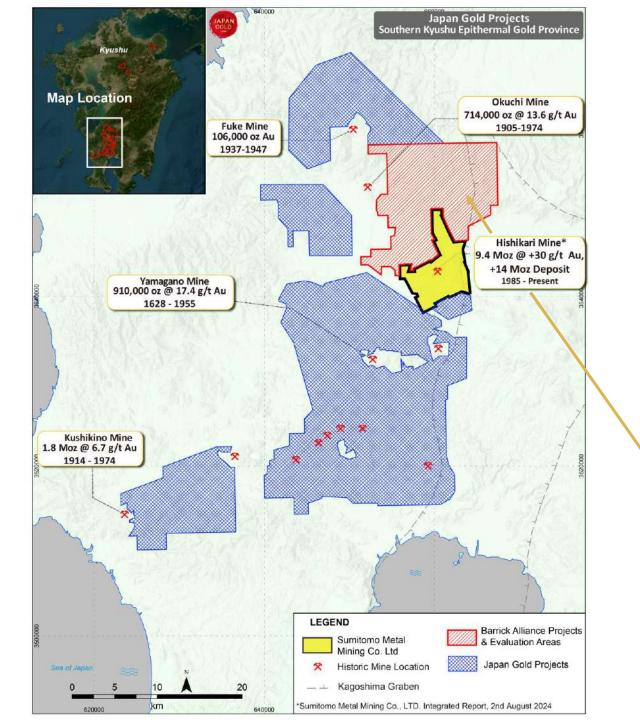




NW TRENDING ALTERATION CORRIDOR

TOBARU- EBINO

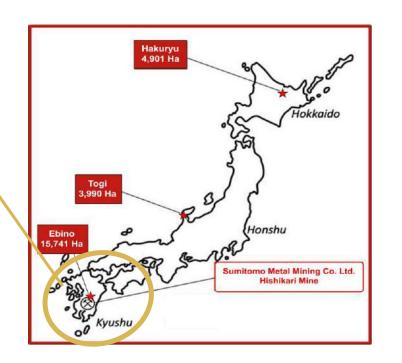
- 4 zones of epithermal related clay alteration situated on a major northwest trending gravity gradient. Limited historic drilling – early-stage targets
- Highly prospective corridor as the higher-grade veins systems at Hishikari, Okuchi and Fuke sit outboard of this zone
- Tobaru located within 100% Japan Gold ground
- The Otsuka, KZ and Masaki targets lie within the Barrick Alliance ground
- All early-stage targets potential for vein discoveries peripheral or below alteration zone

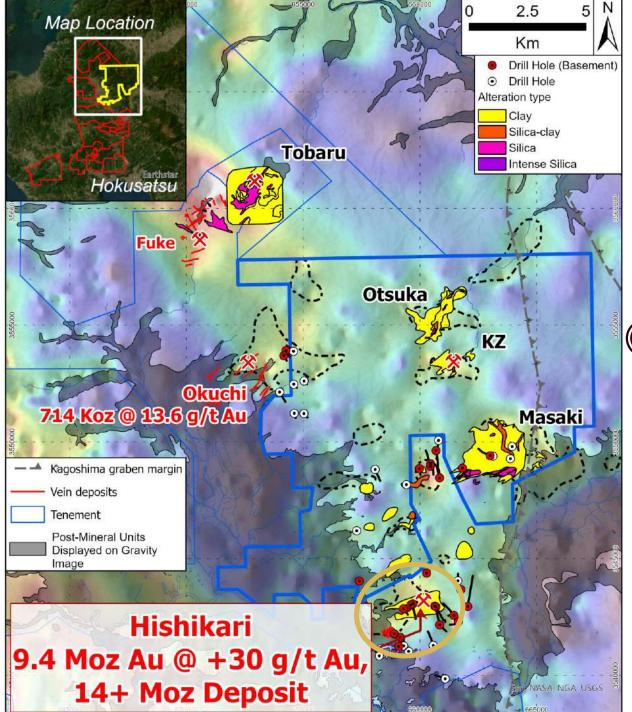




BARRICK ALLIANCE SOUTHERN KYUSHU:

EBINO





BARRICK ALLIANCE SOUTHERN KYUSHU:

EBINO

Located immediately to the north of the Hishikari Gold Mine



3 Priority Targets:

High-level epithermal alteration zones, potential for high-grade veins

- Otsuka
- KZ
- Masaki

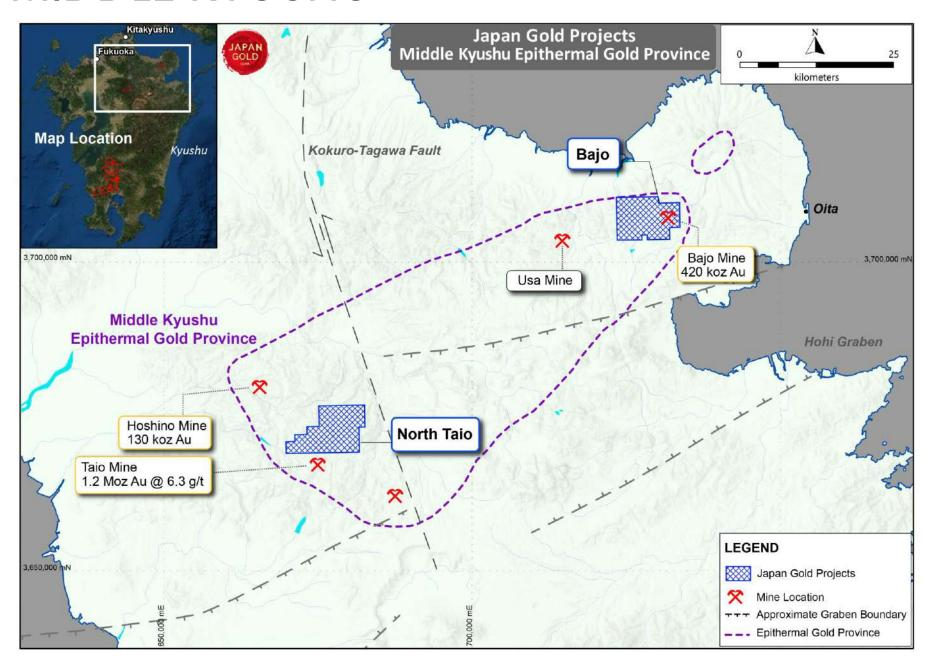
Next phase of exploration:

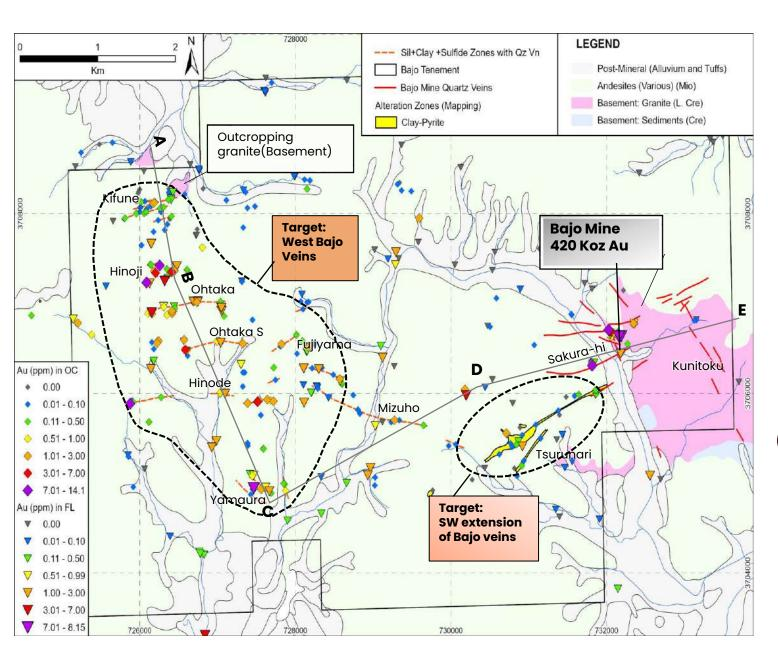
• Drill program - spring 2025

JAPAN GOLD

MIDDLE KYUSHU









JAPAN GOLD MIDDLE KYUSHU: BAJO

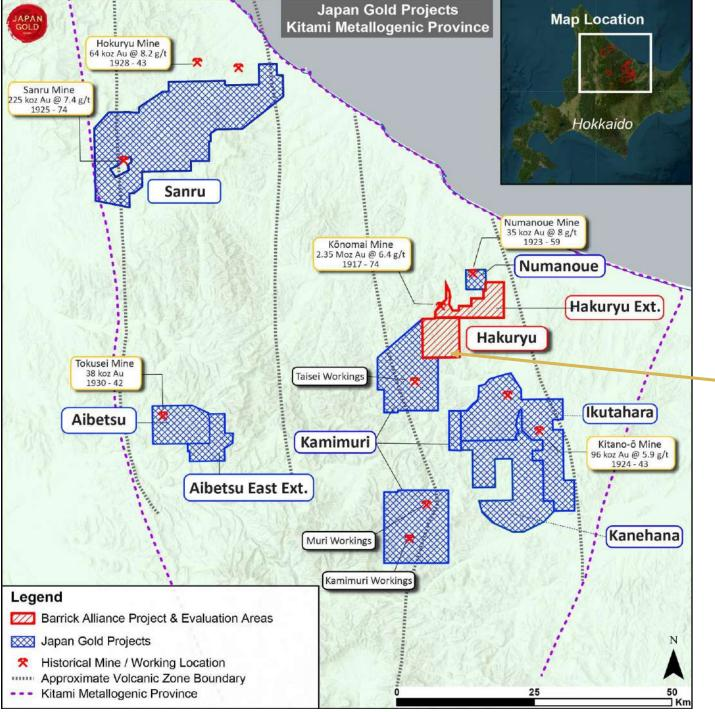
Centred on the **Bajo Mine District** which produced 421Koz Au, with 317Koz Au @ 125.9g/t Au and 557g/t Ag derived from a single vein



- SW Extensions of the Bajo Veins
- Bajo West Mineralized Zone

Next phase of exploration:

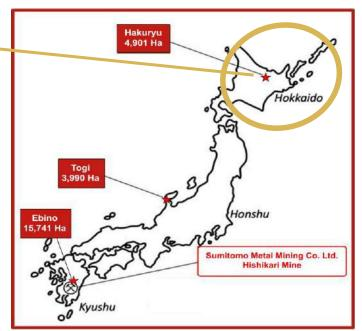
Drill target definition

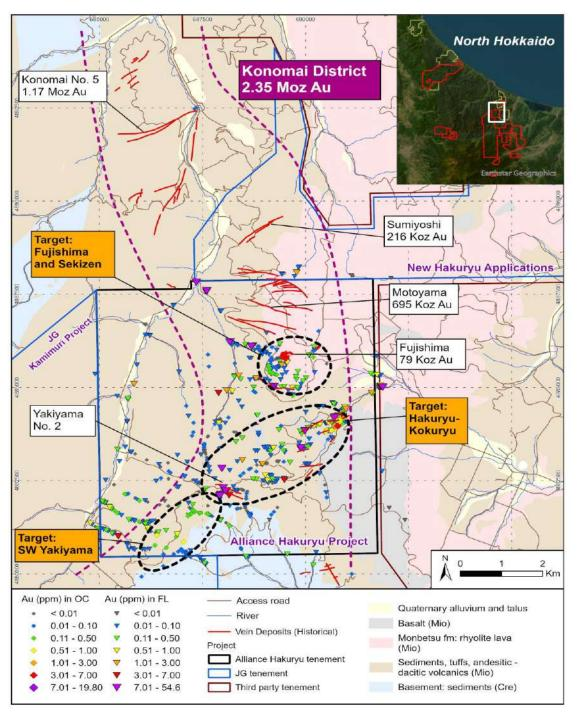




BARRICK ALLIANCE HOKKAIDO:

HAKURYU





BARRICK ALLIANCE HOKKAIDO: HAKURYU



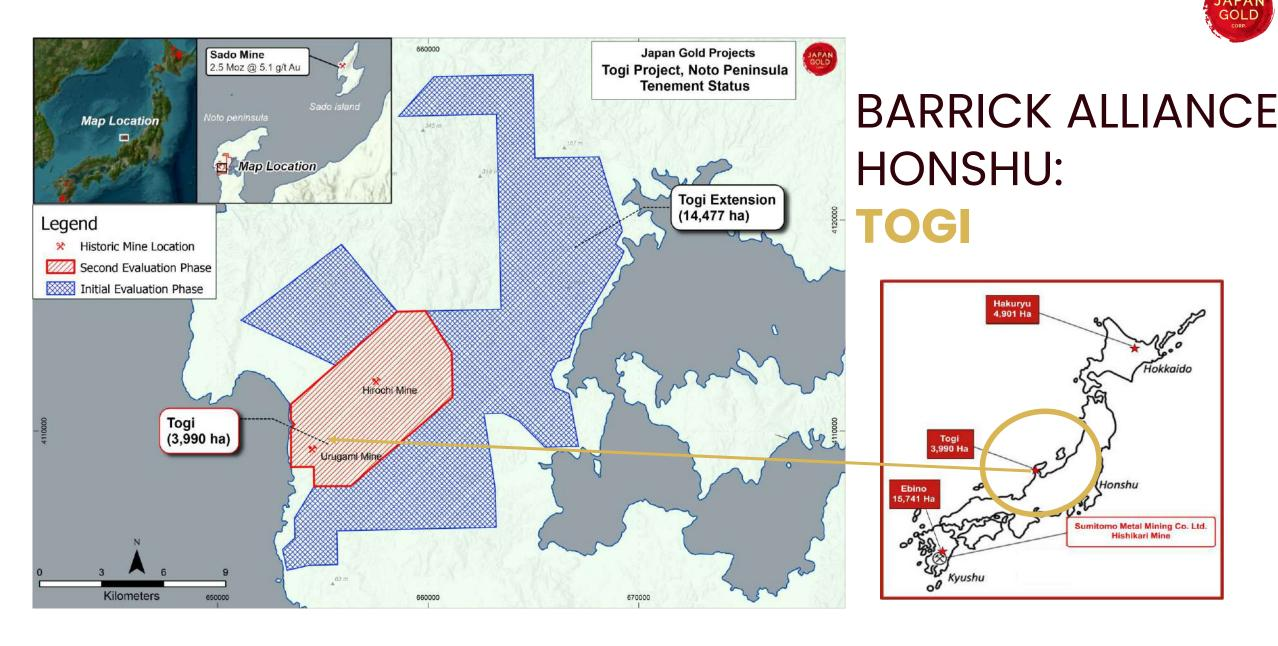
Located at the southern end of the **Konomai Epithermal Au – Ag Mine corridor** which produced 2.35Moz Au

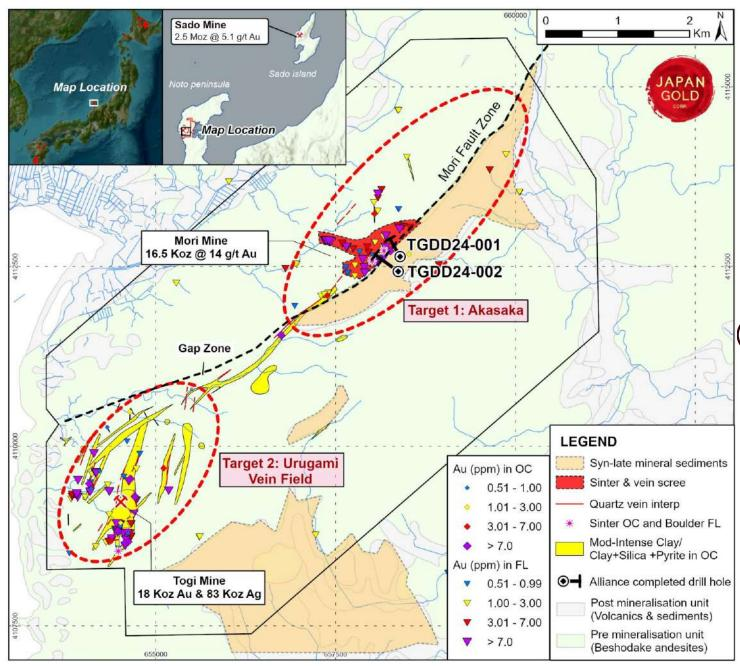


Priority Targets:

- Hakuryu No. 3 Workings/Kokuryu
 - ✓ Drilling permitting completed
 - ✓ Drone magnetic survey confirmed Hakuryu #3 vein sits within a 5 km long structural corridor, largely untested
 - ✓ Drilling Program 4 drill holes for a total
 700 meters Spring 2025
- Additional Targets
 - Fujishima Hill/Sekizen
 - SW Yakiyama










BARRICK ALLIANCE HONSHU: TOGI

Located on the Noto Peninsula, Honshu Island, centred on the historic **Togi Mine**

Priority Target:

- Akasaka target
- Initial drilling completed
 2 drill holes to 1,000 meters
- Confirmed well-preserved gold bearing system below shallow cover, extending 1 km from known workings, with additional strike potential of 2 kms





2025 FORWARD PROGRAM





Japan Gold

- 1. Mizobe Area
 - Next phase of drilling
- 2. Tobaru Project
 - Target generation work
- 3. Hokusatsu District
 - Target generation work

Barrick Alliance

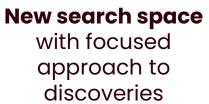
 Drill testing targets within 2 priority projects



WHY INVEST IN JAPAN GOLD?

Unique exploration opportunity to unlock high grade epithermal gold deposits

Low geopolitical risk with **stable mining** regulatory regime and government support



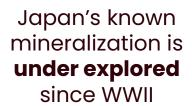
6

Management team with a proven track record of discoveries





函





鸴

Drill programs underway Multiple high priority targets provide opportunity for discovery

